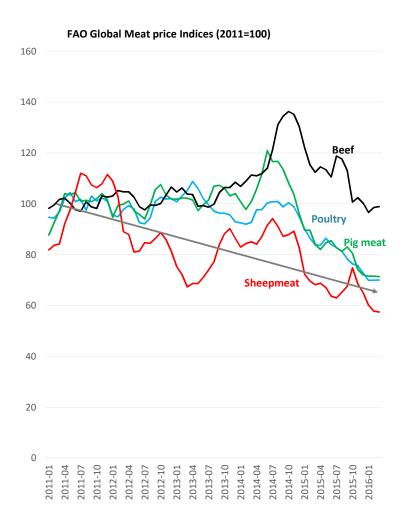


#### Is sheepmeat on a long-term slide?



- ❖ The global sheepmeat price has halved since mid-2011
- Economic growth has slowed
- Population growth has slowed
- ❖ China's imports of mutton fell 20% & lamb fell 80% in the past year
- Production is hitting up against land, water & environmental constraints
- Competing meats are benefiting from lower feed grain prices

#### On the contrary the future for sheepmeat is bright!

- ➤ Sheepmeat's unique characteristics
- > Latest global market demand and supply situation
- ➤ What is the future for sheepmeat?

> Issues critical to the future



http://www.dailymail.co.uk/news/article-485262/Springtime-lamb-born-October-Ewe-got-joking.html

#### The role of MLA

- MLA is *a producer owned, not-for-profit* company and not a political body.
- MLA is a responsible for research and marketing in the Australian red meat industry
- MLA investing in initiatives that contribute to:
  - ✓ Producer profitability
  - √ Sustainability
  - √ Global competitiveness
- Includes Market Intelligence
- Funded by a levy on every animal sold (1.3% of the price of lambs/0.3% price sheep/0.5% price goats/0.4% price cattle)

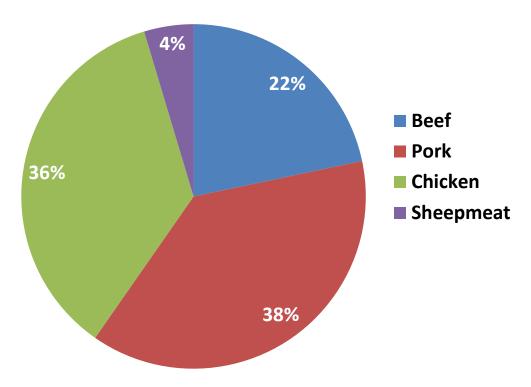


### Sheepmeat's unique characteristics

- A niche product in the developed world & likely to become more niche
- Only 10% of production is traded internationally with only two significant exporters
- The producing and consuming countries are diverse
- A widely consumed & sometimes preferred product in the developing world
- Sheepmeat production is often tied to other products (wool, skins, milk, crops, cattle)

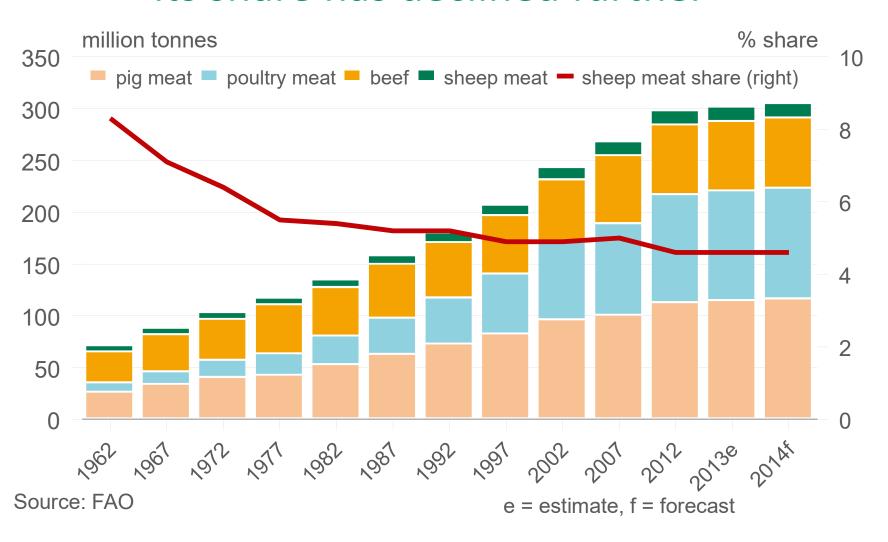
# Sheepmeat has only a small share of world meat consumption

2015 total: 311.3 million tonnes

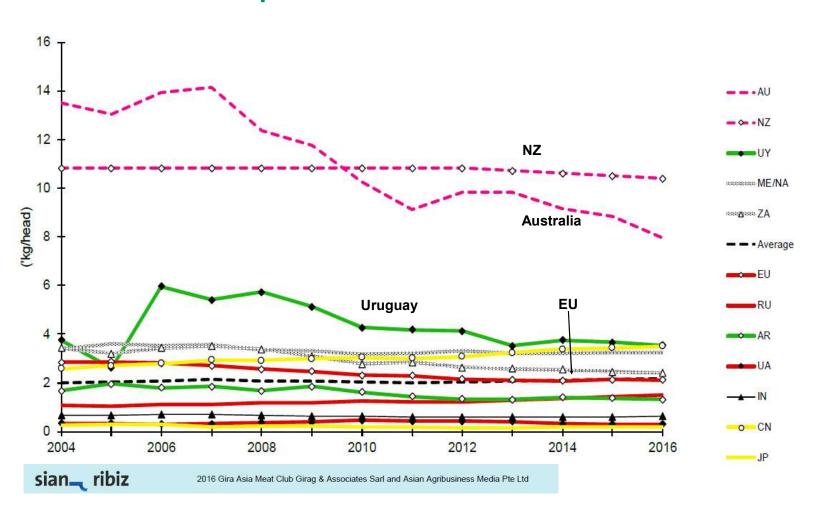


Source: OECD-FAO (cwe; rtc for chicken)

## While sheepmeat consumption has grown its share has declined further



# The largest declines have been in the traditional sheep countries: Australia, EU & Uruguay

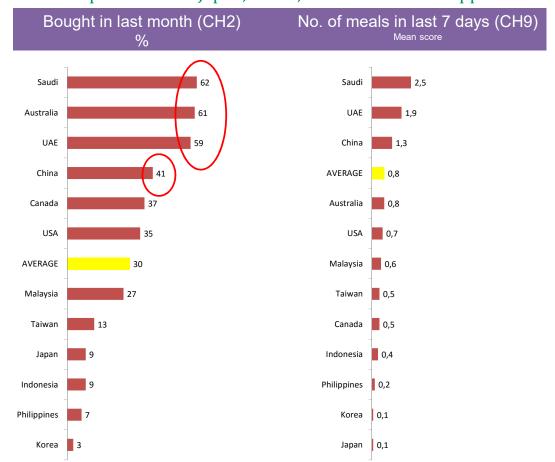


#### Lamb awareness & purchases



Lamb is most salient and bought most in Saudi, UAE and Australia. Less prominent in Japan, Korea, Indonesia and Philippines





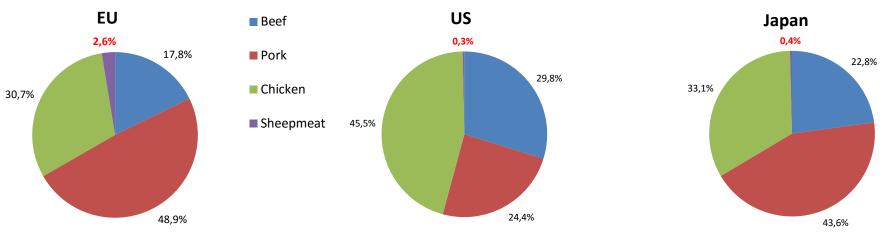


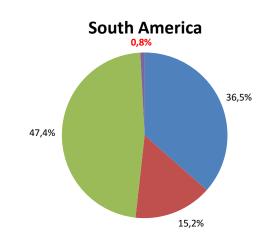
Source: MLA Global Research

CH2. Which types of meat have you bought in the last month to prepare for a meal at home?

CH9. How many meals that included the following meats have you eaten in your household in the last 7 days?

## a niche product in many countries & regions





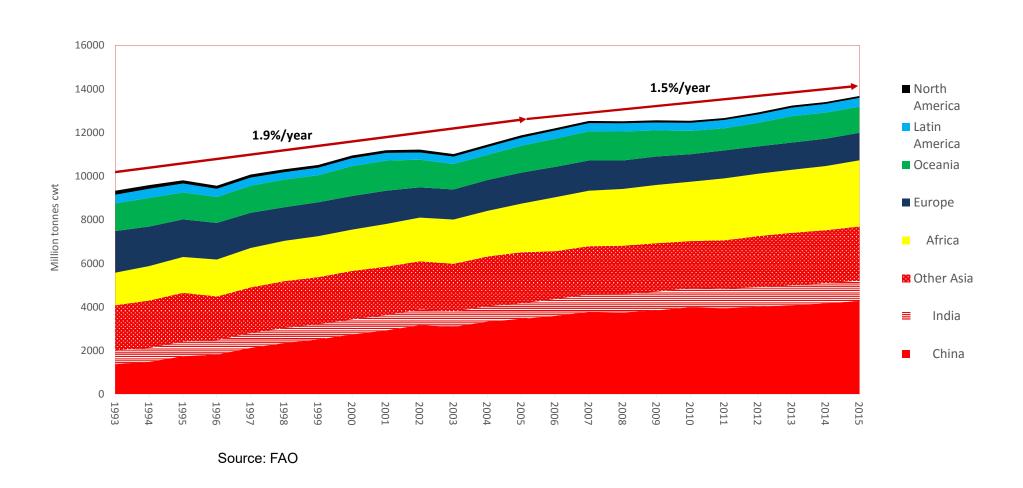


## Sheepmeat important in Africa, India, the Middle East, Aust/NZ with small but significant shares in Spain and Asia (including China)



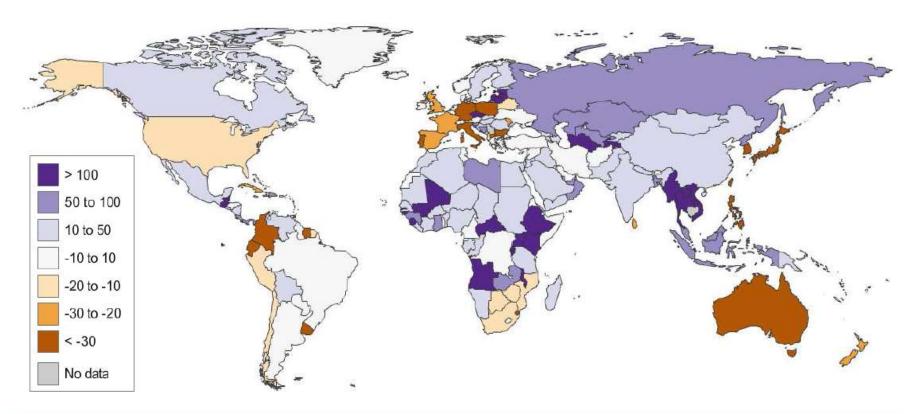


### Global sheepmeat production rising only slowly



## Flocks falling through professional sheep farming countries but rising in Asia, Africa & the Middle East

Sheep flock % growth 2000 to 2013



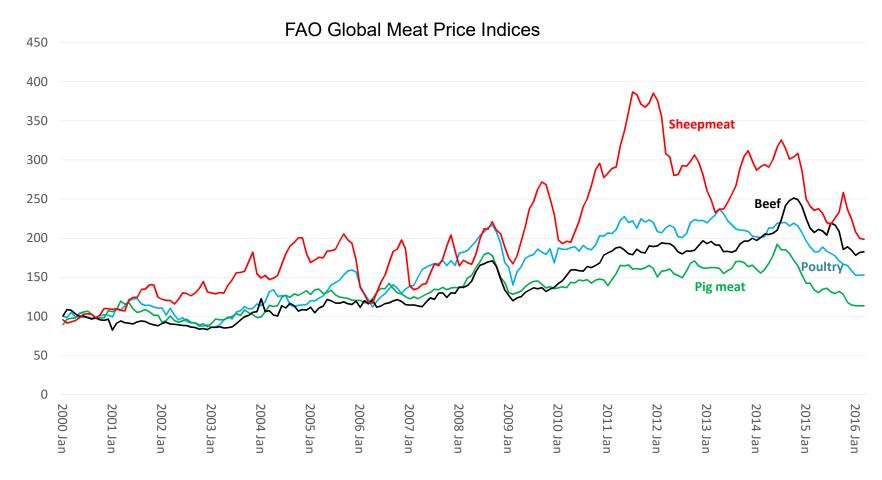


## Why have sheep flocks been decreasing in many countries – despite high prices?

- Competition for land dairy in NZ, cropping in Australia
- Severe droughts on almost every continent
  Oceania, Africa, Asia, China, South America, North America & even in Europe, including Spain
- High & volatile feed costs
- Falling prices for companion products: wool, skins, crops & cattle
- Labour costs challenge for a high labour use enterprise
- Environmental constraints & other government policy changes especially in China
- Predators, especially in Africa & Australia
- Aging farmers & lack of 'generational replacement'



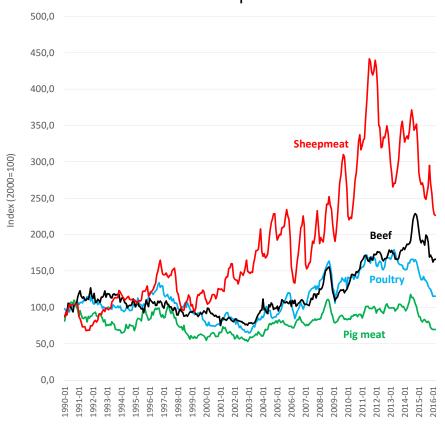
## Sheepmeat trade prices have risen over time but have fallen since 2011



Source: FAO Meat Price Indices

#### Why the major fall in sheepmeat prices?

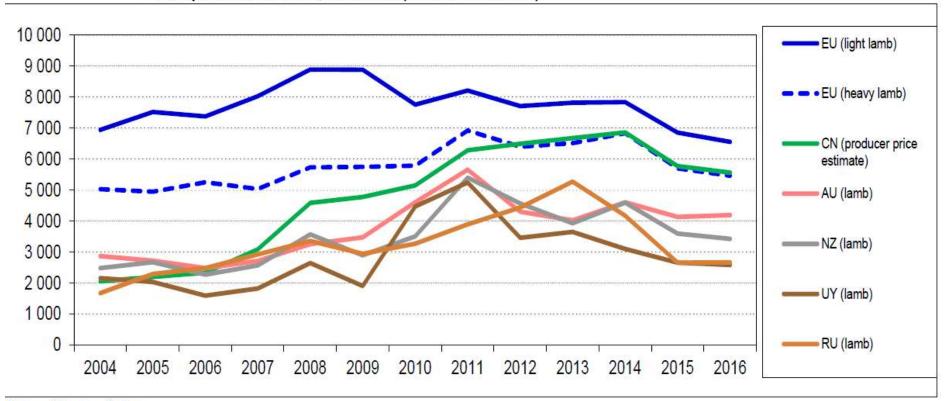
#### **FAO Global Meat price Indices**



- Consumer resistance to higher prices
- Lower feed costs have dropped cost of competing meats
- Demand in developed countries flat (30% battling deflation)
- China's import demand well down in 2015
- Production has risen in Australia & developed world

#### The fall in prices has been across all regions

Sheep Producer Prices, 2004-2016 (current USD/t cwe)



Source: Gira compilations



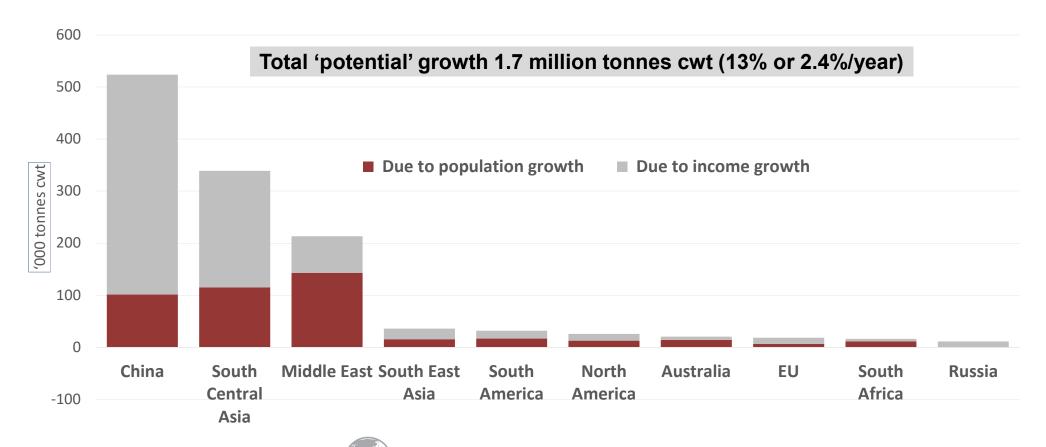
### Global sheepmeat still has a bright future

#### 1. Steady demand growth

➤ Population growth (though slower) and some recovery in income growth

#### 'Underlying' growth in sheepmeat consumption 2015-2020

Due to projected population & income growth alone (if no price rise)



**Source: Weeks Consulting Services** 

#### Global sheepmeat still has a bright future

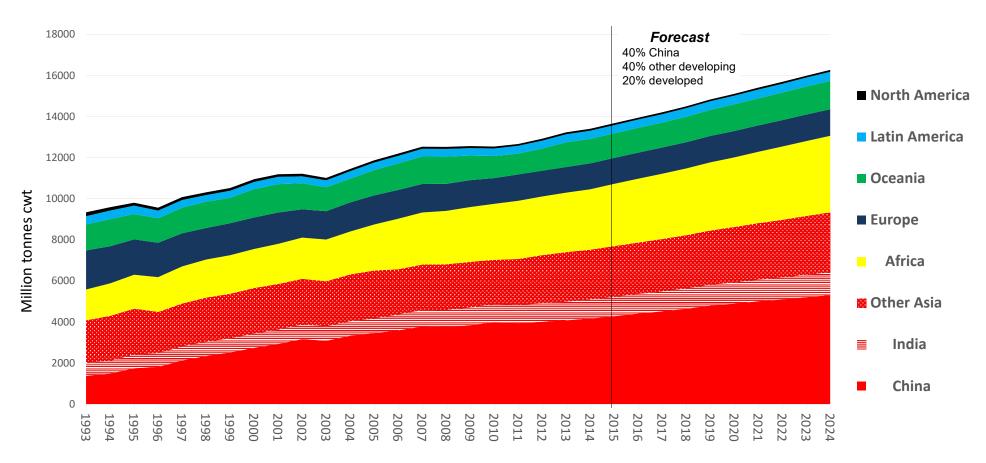
#### 1. Steady demand growth (>2.4%/year)

- > Population growth (though slower) and some recovery in income growth
- Especially in developing world led by China & India
- Faster growth in Muslim & Hispanic populations
- Expansion of modern retail, foodservice & cold storage in developing countries
- The recent easing of import barriers (especially into China)



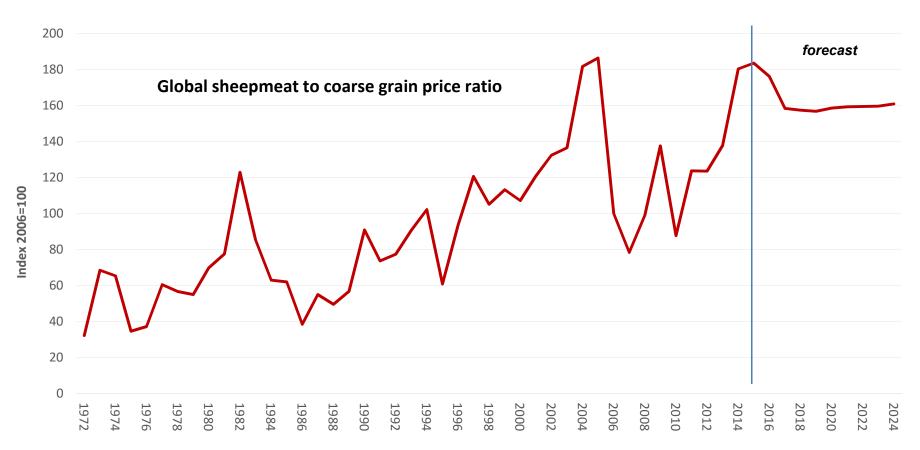
### Production growth is expected to improve to 1.9%/year

(OECD-FAO 2015-2024)



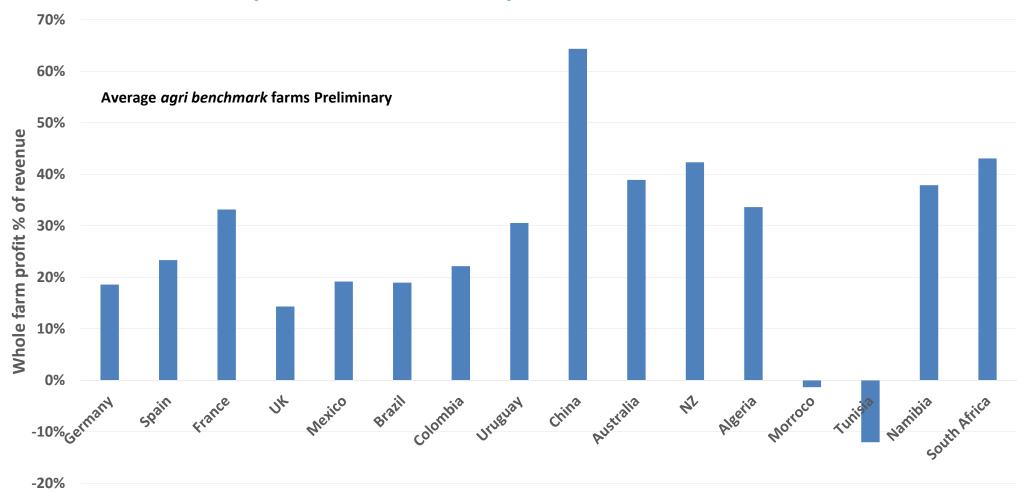
Source: OECD-FAO Agricultural Outlook 2015-2024 database

#### Sheepmeat to grain price ratio to remain high



Source: OECD-FAO Agricultural Outlook 2015-2024 database

### Sheep farms still profitable in 2015



### Global sheepmeat still has a bright future

- 1. Steady demand growth (>2.4%/year)
  - > Population growth (though slower) and some recovery in income growth
  - Especially in developing world led by China & eventually India too
  - ➤ Growth in Muslim & Hispanic populations
  - > Expanding modern retail, foodservice & cold storage in developing countries
  - > The recent easing of import barriers (especially into China)
  - > Price resistance to lower consumption (per person) in developed world
- 2. Improved growth in global sheepmeat supplies (OECD-FAO 1.9%/year)
  - Due to good profitability
  - Productivity growth
  - Only slow production growth in China, and well short of demand rise
  - > Resource constraints & environmental restrictions mentioned earlier
  - Modest growth in exports from Australia, and little prospect of significant export expansion from NZ or elsewhere

#### Sheepmeat prices to remain historically high

though not in real terms



Source: OECD-FAO Agricultural Outlook 2015-2024 database

#### **Critical issues and threats**

- Consumer affordability, especially relative to poultry & pork
- Climate change
  - Is the last 15 years of extremes an aberration or the new norm?
- Environmental constraints/restrictions
- Food safety and animal health
- Political and religious upheavals
- The China factor

#### China imports critical

30 WORLD

SUNDAY, MAY 29, 2016 THE SUN-HERALD

### China urges citizens to eat less meat

#### Chelsea Harvey

An updated set of dietary guidelines released by the Chinese government and applauded by environmentalists could affect Australian exports.

The new recommendations have the potential to reduce China's meat consumption, or at least slow its growth, which could help save land and water resources and put a substantial dent in global greenhouse gas emissions.

Australian beef sales to China surged sixfold in three years to a

record \$917 million in 2015, data from Meat & Livestock Australia shows. The volume of beef shipped to China rose more than four times over the same period while the price received for the exports is up 37 per cent in the past 12 months.

China's annual meat consumption is about 62 kilograms per capita; the dietary guidelines would limit it to about 27 kilograms.

Yet according to the UN's Food and Agriculture Organisation, meat and dairy consumption in China is expected to keep increasing over the next few decades.

